DatasheetBolt LED Exit Sign









CAT. NO. **659573LI, 659574LI, 659575LI, 659576LI, 659577LI, 659578LI**



Bolt LED - Snap-fit



Bolt LED - Slide connect

Operation Mode	Maintained		
Nominal Input Voltage	230 - 240 V a.c. 50 Hz		
Battery	Li-ion 6.4 V 570 mAh		
Operating Temperature	10° C to 40° C		
Power Consumption	2.5 W		
Inrush Current	5 A (peak)		
Light Source Life (LSL)	100,000 hrs		
Body Construction	Polycarbonate (White or Black finish)		
Diffuser Construction	Polycarbonate		
IP Rating	IP20		
IK Rating	IK04		
Weight	1.2 kg (Snap-fit) 1.3 kg (Slide connect)		
Compliance	AS/NZS 60598, AS/NZS 2293		
Product Marking			

Bolt LED Exit Sign



CAT. NO. 659573LI, 659574LI, 659575LI, 659576LI, 659577LI, 659578LI



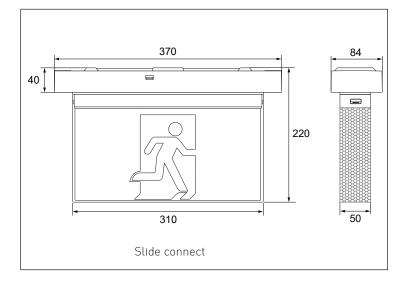


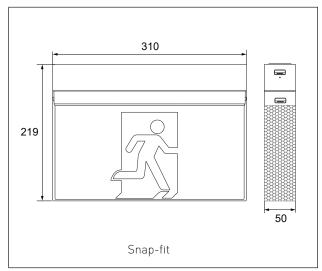


FEATURES

- An aesthetically pleasing design that is both slim and discrete.
- Honeycomb lens with matt finish diffuser sides for glare reduction and maximum light dispersion.
- Simple and fast maintenance with integrated push in tabs on diffuser and installation bracket.
- Two installation options:
 - Snap-fit bracket for fast installation and maintaining a sleek design.
 - Slide connect bracket designed for retrofit of previous slide connect generations.
- Large spring loaded auto-disconnect terminal block for ease of connection.
- \blacksquare iSmartTM temperature sensing technology for the Li-ion battery.
- Electronics designed to lengthen the life of the battery, minimising maintenance costs.
- Wall or Ceiling mounted.
- Environment friendly battery.
- 5 Year Warranty.
- Designed and Manufactured in Australia.

DIMENSIONS





Note: All dimensions are in mm.

Bolt LED Exit Sign





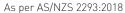


RoHS

Spacing Table

Maximum spacing for 0.2 lux (Australia)

Classification	Maximum spacing between luminaries Mounting Height (metres)					
	2.1	2.4	2.7	3	3.3	3.6
C ₀ :E6.3	6.9	7.4	7.9	8.2	8.5	8.8
C ₉₀ :D6.3	8.5	8.8	8.9	9.1	9.1	9.2



Maximum spacing for 1 lux (New Zealand)

Maximum spacing for Trax (146W Zeatana)						
Classification	Maximum spacing between luminaries Mounting Height (metres)					
	2.1	2.4	2.7	3	3.3	3.6
C ₀ :E6.3	4.1	4.1	-	-	-	-
C ₉₀ :D6.3	4.0	3.7	-	-	-	-

As per AS/NZS 2293:2018

Note: Theatre versions have no classification as they are an internally illuminated sign as per AS/NZS 2293.

Cat. No.	Description		
Snap-fit bracket	nap-fit bracket		
659573LI	Maintained LED set of 3xRM Decals SS/DS – White – LIION		
659574LI	Maintained LED set of 3xRM Decals SS/DS- Theatre – LIION		
659577LI	Maintained LED set of 3xRM Decals SS/DS – Black – LIION		
Slide connect brack	ret		
659575LI	Maintained LED set of 3xRM Decals SS/DS – White – LIION		
659576LI	Maintained LED set of 3xRM Decals SS/DS - Theatre- LIION		
659578LI	Maintained LED set of 3xRM Decals SS/DS – Black – LIION		
Accessories			
659459	L-Bracket for Snap-fit Models - White		
686215	L-Bracket for Slide Connect Models - White		
686216	Wire Suspension Kit (2x6 m)		
686235	Wire guard for Wall Mount Exit Signs		
686236	Wire guard for Ceiling Mount Exit Signs		
686260	Suspension Rod Kit 600 mm – White		
686261	Suspension Rod Kit 1200 mm – White		
686262	Suspension Rod Kit 3000 mm – White		
686263	Suspension Rod Kit 600 mm – Black		
686264	Suspension Rod Kit 1200 mm – Black		
686265	Suspension Rod Kit 3000 mm – Black		
659460	Anti-tamper Kit - White		
659461	Anti-tamper Kit - Black		
686270	Weatherproof IP65 Enclosure		

RM = Running Man, DS = Double-Sided, SS = Single-Sided

Note: Theatre versions comply with AS/NZS 2293 as an internally illuminated sign without a classification.

Legrand - Australia 1300 369 777 www.legrand.com.au ABN 31 000 102 661

Refer to your group buying office, Legrand Sales Representative or Legrand Sales Office for Pricing.

